# Rücklagenfonds I

#### Status: 03/28/2024

# 

## Marketinginformation - Factsheet

## Fund portrait

The RÜCKLAGENFONDS invests globally in high-quality bonds with short maturities. The USP: The fund exploits opportunities and market anomalies in order to achieve an additional return compared to traditional money market funds and short-dated bond funds. Active risk management of currency and interest rate risks rounds off the strategy. The aim of the fund is to achieve a return equivalent to the money market interest rate + 1% p.a. with a low fluctuation margin. The RÜCK-LAGENFONDS is suitable as a defensive portfolio component with high earnings potential, an attractive alternative to money market funds from an investment period of 1 year and as a stable base for entering and exiting the capital market.

### Key figures

Average Euro-Yield	5.39% p.a.
Average remaining term	1.94 years
Average rating	A-
Modified Duration	1.65%

## Portfolioallocation

Unternehmensanleihe	58.19 %
Anleihen Kreditinstitute	16.62 %
Staatsanleihen & supranationale Institute	12.61 %
Anleihen	10.57 %
Pfandbriefe & andere zusätzlich besicherte Anleihen	1.35 %
Cash	0.68 %

## Performance

Current month 0.61 %

Current year 1.04 %

## Fund profile

Fund name	Rücklagenfonds
Share class	1
ISIN	DE000A1J67R2
WKN	A1J67R
Launch date	01/08/2013
Total fund assets	125.27 million EUR
NAV	950.62 EUR
Issue price	950.62 EUR
Redemption price	950.62 EUR
Fund currency	EUR
Active management	yes
Issue charge	0.00 %
Redemption charge	0.00 %
End of fiscal year	Nov 30
Dividend	Payout
Total expense ratio	0.51 %
Management fee	therefrom 0.45 % p.a.
Custodian fee	therefrom 0.05 % p.a.
Performance fee	No
Capital accumulation bene- fits capable	no
Possibility of savings plan	no
Single investment capable	yes (minimum 100,000.00 EUR)
Registered for distribution	AT, DE

### Top issuers

BNP PAR.ISS.	2.77 %
CESKA SPORIT	2.49 %
GS F.C.INTL	2.36 %
WELLS FARGO	1.88 %
UBS GROUP	1.80 %

## Market commentary

Once again, the bond markets were somewhat surprised by the robust US economic development and inflation data, which did not signal the hoped-for rapid return to price stability and thus once again dampened hopes of a rate cut. Consequently, Fed Chairman Powell also emphasized in a public appearance on Good Friday that he did not feel driven to cut interest rates in a hurry by the latest data, which signaled a strengthening US economy.

In this environment, market yields were susceptible to fluctuations in March, as it was obviously not so easy to translate the positive economic news (in the sense of an investor in risk-bearing investments such as equities or corporate bonds) into expectations of falling interest rates. Yield premiums on corporate bonds, on the other hand, showed a consistent trend - they continued to fall in line with the greater economic optimism and thus helped the Rücklagenfonds to achieve a very positive result in March.

On the other hand, numerous investors who had positioned themselves at the longer end of the maturity spectrum saw another quarter spoiled by the unclear interest rate outlook. In contrast, the positioning of the Rücklagenfonds at the short end of the maturity curve once again provided investors with very attractive investment results in the first quarter of 2024.

03/28/2024

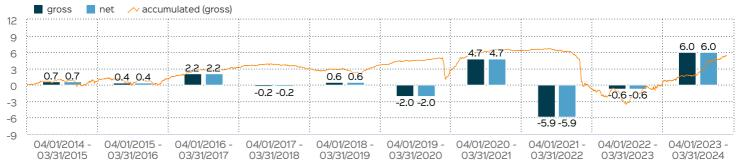
BPM - Berlin Portfolio Management GmbH

#### Status: 03/28/2024

# **RÜCKLAGENFONDS**

## Marketinginformation - Factsheet

# Performance in 12-months-periods



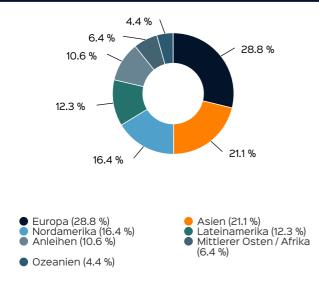
Past performance is not a reliable indicator of future performance. All performance assumes a reinvestment of the distributions and an investment amount of 100,000 EUR and comprises twelve months each. Net performance: In addition to all costs incurred in the fund, the respective issue charge is also taken into account. This is deducted from the investment amount at the beginning of the performance

period presented. The redemption charge , if such a discount is levied, will be deducted when the fund units are returned. Any custody fee that may be incurred that reduces performance is not taken into account. Gross performance: Corresponds to the net value development, but does not take into account an issue charge.

## Performance since launch



## Regions



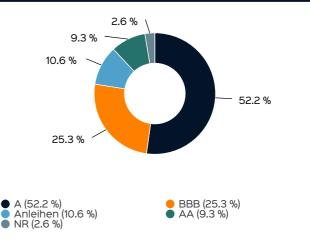
## Performance in calendar years

2023:	6.03 %	2022:	-7.28 %	2021:	-0.29 %	2020:	1.72 %
2019:	2.42 %	2018:	-1.25 %	2017:	0.78 %	2016:	1.91 %
2015:	0.61 %	2014:	0.64 %	2013*:	2.22 %		

\* Short fiscal year

Past performance is not indicative of future returns.

## Ratings



## Disclaimer

The data for the rating structure does not originate from HANSAIN-VEST. They were provided by BPM - Berlin Portfolio Management GmbH. HANSAINVEST assumes no liability for the timeliness and accuracy of this data.

## Rücklagenfonds I

#### Status: 03/28/2024

# **RÜCKLAGENFONDS**

## Marketinginformation - Factsheet

## Opportunities

- Higher potential returns compared to money market investments
- Lower fluctuation margin due to short maturities and high credit ratings
- Significant reduction of investment risk compared to individual investments due to diversification across different sectors and regions
- Interest rate and currency risks are largely hedged

### Risks

- Price fluctuations are possible due to market-, sector- and companyspecific distortions
- Deteriorations in the creditworthiness of the issuers held can lead to defaults on interest payments or bonds
- Information on further risks can be found in the key information document and the sales prospectus
- Due to the fund composition and the possible use of derivatives, the share price shows increased fluctuation

## Risk and return profile



#### Notice

The summary risk indicator is a guide to the level of risk of this product compared to other products. It shows how likely it is that the product will lose money because of movements in the markets or because we are not able to pay you. We have classified this product as 2 which is 2 a low risk class. This rates the potential losses from future performance at a low level, and poor market conditions are very unlikely toimpact the capacity to pay you.

Further information on the risks can be found in the document: Key Investor Information



#### Recommendation

The risk indicator assumes you keep the product for 1 years. The actual risk can vary significantly if you cash in at an early stage and you may get back back less.

### Distribution

VILICO Investment Service GmbH Heidenkampsweg 73 20097 Hamburg Phone: 040 822 205 11 Fax: 040 822 205 19 E-Mail: info@vilicoinvest.de Internet: https://www.vilicoinvest.de

## Depository

DONNER & REUSCHEL AG Ballindamm 27 20095 Hamburg Phone: 040 30217-0 Fax: 040 30217-5353 E-Mail: bankhaus@donner-reuschel.de Internet:https://www.donner-reuschel.de

#### Fund manager

BPM - Berlin Portfolio Management GmbH Uhlandstraße 33 10719 Berlin

Internet: https://www.ruecklagenfonds.de

## Administration company

HANSAINVEST Hanseatische Investment-GmbH Kapstadtring 8 22297 Hamburg Phone: (0 40) 3 00 57 - 0 Fax: (0 40) 3 00 57 - 60 70 E-Mail: service@hansainvest.de Internet: http://www.hansainvest.com

## Rücklagenfonds I

Status: 03/28/2024

# 

## Marketinginformation - Factsheet

## Important notes

Source of all data unless indicated otherwise: HANSAINVEST.

This is a marketing communication. Please read the sales prospectus (in German) and the key information document (in German) before making a final investment decision. The basis for the purchase is formed by the applicable sales documents, which contain detailed information on the individual risks associated with the investment. The sales prospectus and the key investor information are exclusively available in German and in electronic form. We will send you printed copies free of charge on request.

The net asset value of investment funds is subject to fluctuations to differing degrees, and is no guarantee that the investment objectives will be achieved. There is the risk that the investor will suffer a financial loss as a result of the investment acquired.

By acquiring the investment acquired, the investor merely acquires units in a fund and not the underlying assets of the fund, e.g. a building or shares in a company.

Performance is calculated using the  ${\sf BVI}$  method (in German). Information on the precise method of performance calculation can be found in German on the Internet under Description of methods of calculation .

Future performance is subject to taxation. This is dependent on the personal situation of the respective investor and can change in future.

Total fund assets refer to the fund assets of all unit classes belonging to the fund. Total fund assets are shown in the currency of the unit class that was issued first.

The ongoing costs shown (total cost ratio) were incurred in the last financial year of the fund; for new funds, this is an estimate for the first financial year. The costs incurred can fluctuate from year to year and reduce the investor's earnings prospects. Further information on costs and any performance-based remuneration and its composition can be found in the key investor information.

No performance-based remuneration is charged.

© 2024 Morningstar. All rights reserved. The information contained herein: (1) is protected by copyright for Morningstar and its content providers; (2) must not be reproduced or disseminated; and (3) it is not guaranteed that this information is correct, complete or up to date. Neither Morningstar nor its content providers are responsible for any damage or losses arising from the use of this information.

Any percentages indicated in the investment structures or asset breakdowns shown generally relate to the total fund assets. Only a subset of the asset types is used as a basis in each case for the presentation of individual structures (e.g. for industries, only the share of equities), with the result that a total of 100% is not necessarily achieved.

The top securities (if indicated) are presented for a maximum of 60% of fund assets.

The figures shown are rounded, hence the totalled values can deviate from 100%.

The cut-off time refers to the daily close of order acceptance by the fund's depository bank. This is typically earlier for the investor's custodian office.

This document and the information contained in it are not intended for US persons and must not be disseminated in the United States.

A summary of investors' rights in German can be found on our website under Compliance .

The sale of funds can be revoked at any time in accordance with the provisions of the German Investment Code.