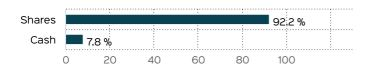
Marketing information

GLOBAL ASSET MANAGEMENT

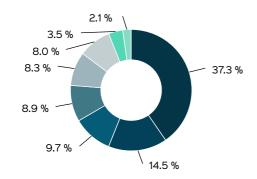
Fund portrait

TBF EUROPEAN OPPORTUNITIES invests in European companies from various sectors. The equity fund focuses on shares with medium and small market capitalizations. The stock selection is based on a comprehensive company analysis, whereby additional triggers should be given for an allocation without reference to a benchmark. This results in a flexible portfolio of companies whose valuation, current momentum or growth potential appears attractive or which could become the target of a takeover. ESG criteria are taken into account throughout the entire investment process.

Asset Allocation



Breakdown by industries



- Industrials (37.3 %) Basic Materials (14.5 %)
- Consumer Discretionary (9.7 %)
- Technology (8.9 %) Financials (8.3 %)
- Health Care (8.0 %)
- Energy (3.5 %)Utilities (2.1 %)

Fund profile

Fund name	TBF EUROPEAN OPPORTUNITIES			
Share class	EUR R			
ISIN	DE0009781989			
WKN	978198			
Fund category	Mixed funds			
Launch date	01/31/1998			
Total fund assets	9.10 million EUR			
NAV	59.59 EUR			
Issue price	62.57 EUR			
Redemption price	59.59 EUR EUR			
Share class currency				
Active management	yes			
End of fiscal year	Dec 31			
Dividend	Accumulation			
Single investment capable	yes			
Registered for distribution	AT, DE			
Cut-off time	04:00 pm			

Conditions

Issue charge	5.00 %			
Redemption charge	0.00 %			
Total expense ratio	1.99 %			
Management fee	therefrom 1.55 % p.a.			
Custodian fee	therefrom 0.04 % p.a.			
Performance fee	Yes, during the last fiscal year 0.33 % (See details "Important notes").			

Classification to SFDR

ESG-Category acc. to SFDR



The ESG Rating methodology is developed and calcutated with the data provided by MSCI ESG.

Performance in 12-months-periods



Past performance is not a reliable indicator of future performance. All performance assumes a reinvestment of the distributions and an investment amount of 1,000 EUR and comprises twelve months each. Net performance: In addition to all costs incurred in the fund, the respective issue charge 5.00 % of the investment amount (= 47.62 EUR) is also taken into account. This is deducted from the investment

amount at the beginning of the performance period presented. The redemption charge, if such a discount is levied, will be deducted when the fund units are returned. Any custody fee that may be incurred that reduces performance is not taken into account. Gross performance: Corresponds to the net value development, but does not take into account an issue charge.



Key figures

Alpha	1.15 %
Liquidity ratio	0.930391
Beta	1.01
Correlation	0.87
Information ratio	2.32
Percentage of assets invested	92.23 %
Coefficient of determination	0.71
Duration of loss in days	218
Sharpe ratio	0.41
Volatility	15.95 %
Drawdown	-6.2 %
Max. drawdown	-00 %
Number of negative months	15
Number of positive months	21
Share of positive months	58.33 %
Worst month	-10.51 %
Best month	10.37 %

Performance in periods

	cumulative	p.a.
current year	11.32 %	
1 month	1.17 %	
3 months	5.45 %	
6 months	10.15 %	
1 year	12.31 %	12.31 %
3 years	30.65 %	9.30 %
5 years	77.99 %	12.21 %
10 years	69.36 %	5.41 %
since launch	248.34 %	4.69 %

Past performance is not indicative of future returns.

Top securities

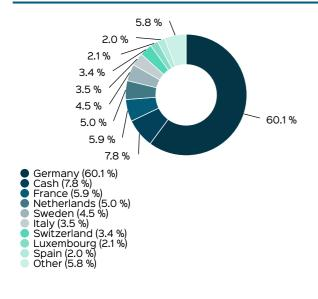
SAP SE O.N.	3.65 %
SIEMENS AG NA O.N.	3.11 %
GERRESHEIMER AG	2.48 %
KION GROUP AG	2.45 %
RENK GROUP AG INH O.N.	2.32 %
SALZGITTER AG O.N.	2.27 %
SAAB AB B O.N.	2.25 %
BOLIDEN AB	2.23 %
RHEINMETALL AG	2.22 %
INFINEON TECH.AG NA O.N.	2.22 %

Performance in calendar years

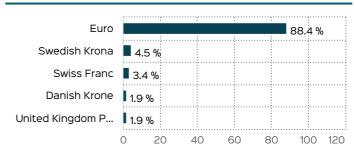
2024:	4.29 %	2023:	15.45 %	2022:	-7.30 %	2021:	11.66 %
2020:	15.21 %	2019:	7.00 %	2018:	-15.73%	2017:	15.56 %
2016:	8.74 %	2015:	6.21 %	2014:	6.20 %	2013:	8.62 %

 $\label{performance} \mbox{ Past performance is not indicative of future returns. }$

Breakdown by countries



Breakdown by currencies





Risk and return profile



< potentially less return</pre>

potentially more return >

Notice

The summary risk indicator is a guide to the level of risk of this product compared to other products. It shows how likely it is that the product will lose money because of movements in the markets or because we are not able to pay you. We have classified this product as 4 which is 4 a medium risk class. This rates the potential losses from future performance at a medium level, and poor market conditions couldimpact the capacity to pay you.

Further information on the risks can be found in the document: Key Investor Information

Recommended holding period



Recommendation

The risk indicator assumes you keep the product for 5 years. The actual risk can vary significantly if you cash in at an early stage and you may get back back less.

Opportunities

Taking advantage of growth opportunities on the equity markets. When investing in assets denominated in foreign currencies, the net asset value may be positively affected by changes in exchange rates. Hedging opportunities through the possible use of derivatives.

Risks

Share prices may be subject to strong fluctuations due to market conditions at any time. Price losses are possible at any time, up to a total loss. When investing in assets denominated inforeign currencies, the net asset value may be negatively affected by changes in exchange rates. The use of derivatives can have a greater negative impact on the value of the fund than investments without the use of derivatives. This may increase the risk of loss and price volatility. In the case of thinly traded securities, there is also a risk that selling the asset will not be possible, or will be possible only at a substantial discount.

- \blacksquare Information on further risks can be found in the Basisinformations blatt and the VKP .
- In particular, the fund shows increased fluctuations in the unit price due to its composition and the possible use of derivatives.

Contact

TBF Sales and Marketing GmbH HEGAU-TOWER Maggistraße 5 78224 Singen Phone:+49 (0) / 308 533 5 - 0

E-Mail: info@tbfsam.com Internet: http://www.tbfsam.com

Fundmanagement

TBF Global Asset Management GmbH HEGAU-TOWER Maggistraße 5 78224 Singen Phone: +49 (0) 77 31/1 44 66 - 0

Phone: +49 (0) 77 31/1 44 66 - 0 E-Mail: info@tbfglobal.com Internet: http://www.tbfglobal.com

Custodian

DONNER & REUSCHEL Aktiengesellschaft

Ballindamm 27 20095 Hamburg

Phone: +49 (0)40 30217 - 0

E-Mail: bankhaus@donner-reuschel.de Internet: https://www.donner-reuschel.de/

Capital management company

HANSAINVEST

Hanseatische Investment-GmbH Kapstadtring 8

22297 Hamburg

Phone: +49 (0)40 3 00 57 - 0

E-Mail: info@hansainvest.de
Internet: http://www.hansainvest.com



Important notes

Source of all data unless indicated otherwise: HANSAINVEST.

This is a marketing communication. Please read the sales prospectus (in German) and the key information document (in German) before making a final investment decision. The basis for the purchase is formed by the applicable sales documents, which contain detailed information on the individual risks associated with the investment. The sales prospectus and the key investor information are exclusively available in German and in electronic form. We will send you printed copies free of charge on request.

In the document Sustainability-related disclosures you will find information about the sustainability-related aspects according to Regulation (EU) 2019/2088 in relation to the fund being promoted.

The net asset value of investment funds is subject to fluctuations to differing degrees, and is no guarantee that the investment objectives will be achieved. There is the risk that the investor will suffer a financial loss as a result of the investment acquired.

By acquiring the investment acquired, the investor merely acquires units in a fund and not the underlying assets of the fund, e.g. a building or shares in a company.

Performance is calculated using the BVI method (in German). Information on the precise method of performance calculation can be found in German on the Internet under Description of methods of calculation

Future performance is subject to taxation. This is dependent on the personal situation of the respective investor and can change in future.

Total fund assets refer to the fund assets of all unit classes belonging to the fund. Total fund assets are shown in the currency of the unit class that was issued first.

The ongoing costs shown (total cost ratio) were incurred in the last financial year of the fund; for new funds, this is an estimate for the first financial year. The costs incurred can fluctuate from year to year and reduce the investor's earnings prospects. Further information on costs and any performance-based remuneration and its composition can be found in the key investor information.

When investing in the fund TBF EUROPEAN OPPORTUNITIES EUR R, a performance fee is charged to the investor if the increase in value of the fund exceeds the performance of the benchmark. The performance fee is calculated as follows and reduces the positive performance of the investor. 12,5 % of the amount by which the share value at the end of a settlement period exceeds the share value at the beginning of the accounting period the development of the benchmark index (absolutely positive share value development), but in total up to a maximum of 10 % of the average value in the accounting period. A negative performance must be made up.

© 2025 Morningstar. All rights reserved. The information contained herein: (1) is protected by copyright for Morningstar and its content providers; (2) must not be reproduced or disseminated; and (3) it is not guaranteed that this information is correct, complete or up to date. Neither Morningstar nor its content providers are responsible for any damage or losses arising from the use of this information.

Any percentages indicated in the investment structures or asset breakdowns shown generally relate to the total fund assets. Only a subset of the asset types is used as a basis in each case for the presentation of individual structures (e.g. for industries, only the share of equities), with the result that a total of 100% is not necessarily achieved.

The top securities (if indicated) are presented for a maximum of 60% of fund assets.

The figures shown are rounded, hence the totalled values can deviate from 100%.

The cut-off time refers to the daily close of order acceptance by the fund's depository bank. This is typically earlier for the investor's custodian office.

This document and the information contained in it are not intended for US persons and must not be disseminated in the United States.

A summary of investors' rights in German can be found on our website under $\operatorname{\mathsf{Compliance}}$.

The sale of funds can be revoked at any time in accordance with the provisions of the German Investment Code. $\begin{tabular}{ll} \hline \end{tabular}$